

Analysis of Impurities in Ethylene/Ethane and Propylene/Propane Streams Using a Pulsed Flame Photometric Detector (PFPD)

PETROCHEMICAL SERIES



Introduction

Some of the key processes in the petrochemical industry are conversions of high-grade ethylene (C2) and propane/propylene (C₂) feedstocks into end products (polyethylene, polypropylene) and intermediates such as 1-butene. These are the building blocks for plastics and a wide range of products, and are a large industry, with 55 million metric tons of polypropylene produced in 2013.1 Unfortunately, even trace levels of sulfur species H₂S and COS, which are often entrained in C₂ and C₃ feedstocks, corrode pipes and equipment, inhibit or damage catalyst beds, and lower product yield and purity. The need for a fast, reliable analysis method for H₂S and COS in both C₂ and C₃ feedstocks is obvious, but sulfur in C₂ and C₃ is a difficult application, owing to the poor separation of the impurities from the matrix when coupled with the quenching of the PFPD detector signal by the matrix carbon. Reactivity of the sulfur species, especially H₂S with all surfaces in the calibration and analytical system, adds additional complexity to this application. We present here a fast, reliable and robust method for the analysis of sulfur contaminants in C_2 and C_3 feedstocks that makes use of an automated gas loop injection system, separation by gas chromatography, and pulsed flame photometric detection (PFPD) that can detect sulfur at better than 0.1 ppmv.



Figure 1. OI Analytical S-Pro Select GC System with 5383 PFPD



Experimentation

Instrument operating conditions are shown in Table 1. The PFPD was tuned for optimum sulfur response and was run in the Linearized Mode (square root on). The instrument was calibrated for H_2S and COS using certified wafer-type permeation devices and a permeation oven held at a constant temperature of 35 °C. The concentrations of the compounds were varied by changing the helium flow through the permeation oven. The calibration range for H_2S was 0.17 to 6.60 ppm and for COS was 0.39 to 15.48 ppm. Gas samples and standards were introduced into the system through the gas sample inlet adjacent to the permeation oven.

Table 1. S-Pro Select GC System Configuration

	S-Pro Select GC System
Permeation Oven	35 °C
	Helium dilution gas
	Dilution gas flow rate 5 to 200 mL/min
Permeation Devices	H_2 S wafer device; permeation rate = 45 ng/min at 35 °C
	COS wafer device; permeation rate = 190 ng/min at 35 °C
Automated Injection Systems	4-port selection valve
	6-port GSV with 1-mL Sulfinert®-coated sample loop
	Automated, air-actuated valves
	All lines Sulfinert® coated
	Valve oven temperature 110 °C
Volatiles Interface	200 °C
	Split mode
	Split ratio 40:1
	Sulfinert® coated
GC Column	Agilent J&W Select Low Sulfur Column
	60-m x 0.32-mm ID
	Helium carrier gas, 1.2 mL/min
Oven Program	40 °C for 10 min*
	30 °C/min to 185 °C
	Hold for 0.5 min
	Total run time 15.3 min
Sulfur Detection	Pulsed Flame Photometric Detector (PFPD)
	2-mm combustor, BG-12 filter, R1924 PMT
	Detector base temperature 250 °C
	H ₂ /air ratio tuned for optimum sulfur emission
	6-24 msec sulfur gate (linear mode)
	1-3 msec hydrocarbon gate
	Square Root on

^{*} If only propylene/propane matrix is being analyzed the initial oven temperature may be changed to 60 °C.

Results & Discussion

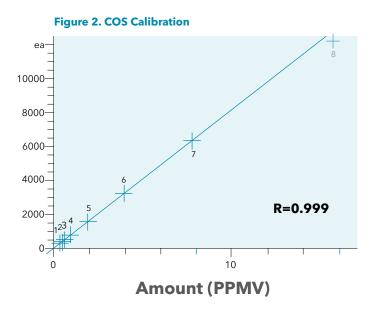
Calibration

An eight point calibration was analyzed. Figures 1 and 2 illustrate the calibration curves and linearity for the two compounds.

Figure 1. H₂S Calibration

Area
3000
2500
1500
1000
6
R=0.999

Amount (PPMV)



Method Detection Limit Study

Seven injections of 0.17 ppmv H_2S and 0.39 ppmv COS were injected using a 160:1 split which yielded 0.0425 ppm H_2S and 0.0975 ppm COS. The calculated MDL for H_2S was 0.013 ppm and 0.019 ppm for COS.

Sample and standards containing H_2S and COS in propane/propylene, ethylene/ethane and natural gas were analyzed. See Figures 3 - 8.

System Stability

A gas standard was analyzed, then six injections of refinery gas samples were injected followed by another injection of the gas standard. The % deviation for H₂S was 3.1% and for COS was 2.2%.

Figure 3: Sulfur in Ethylene/Ethane

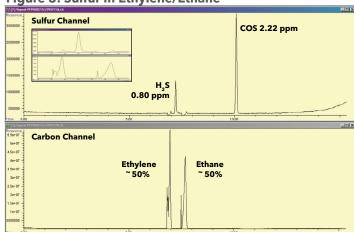


Figure 4: Sulfur in Ethylene/Ethane

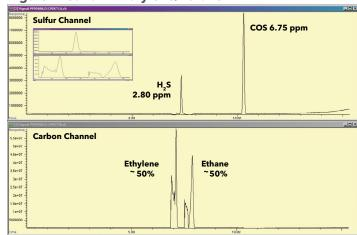


Figure 5: Natural Gas Sample #1

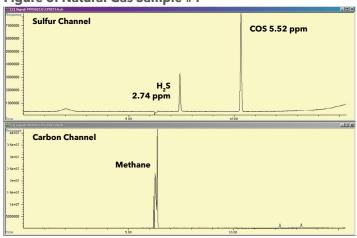
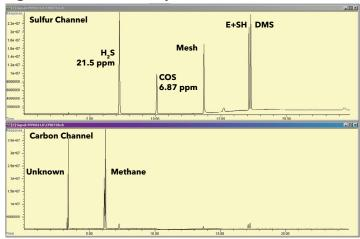


Figure 6: Natural Gas Sample #2



Note: Final GC time was extended.

Figure 7: Sulfur in Propylene/Propane

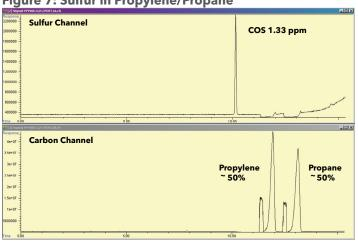
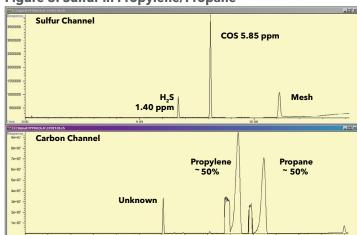


Figure 8: Sulfur in Propylene/Propane



Results and Conclusions

The OI Analytical S-PRO Select GC System with PFPD coupled with the Agilent Select Low Sulfur column provides a fast and reliable method for the analysis of H_2S and COS in both C_2 and C_3 matrices. Calibration is easily performed using permeation devices. The inert sample pathway can be checked using gas standards to ensure that sample results are accurate.

The Agilent Low Sulfur column does a reasonable job of separating the H_2S peak from the ethylene matrix peak (in this 50/50 mixture of ethylene/ethane) to avoid co-elution and potential quenching in the PFPD by this matrix peak. Further investigations are anticipated to determine what % level of the ethylene matrix peak will result in excessive co-elutions of the H_2S on the ethylene peak due to significant broadening of this hydrocarbon peak as the concentration is increased from a 50/50 mixture.

References

- 1. Ceresana, Market Study: Polypropylene, 3rd edition, Dec. 2014.
- 2. ASTM International, ASTM D-6228 Standard Test Method for Determination of Sulfur Compounds in Natural Gas and Gaseous Fuels by Gas Chromatography and Flame Photometric Detection.
- 3. OI Analytical Application Note, Fast Determination of Impurities in Propane-Propylene Streams Using a Pulsed Flame Photometric Detector (PFPD) and a New Capillary PLOT Column, 2011.

Acknowledgements

Thank you to DCG Partnership in Pearland, Texas for providing support and cylinders containing various concentrations of matrix and sulfur.

Thank you to Gary Lee at Agilent for providing the column used in this study.

 $\hbox{Sulfinert} \hbox{$^{\scriptsize{\$}}$ is a registered trademark of Restek Corporation.} \\$









